# Reagents for Pharma Industry Chapter 4 Chromatography







31

## **Summary**

About us	4
Introduction	6
Types of Laboratories versus Methods of Analysis	8
Physical and physicochemical methods (Ph. Eur. 2.2.) – Chromatography	9
Technique and parameters / p. 9	
Thin-Layer Chromatography (TLC) (Ph. Eur. 2.2.27., USP <621>, <201>) / p. 11  Apparatus Method Solvents for mobile phase Visualization reagents  Liquid Chromatography (Ph. Eur. 2.2.29., USP <621>, <1065>) / p. 17  Apparatus Solvents for HPLC and Spectroscopy (UV, IR) Reagents for IR Spectroscopy Solvents for LC-MS pH mobile phase modifiers Solvents for HPLC/UHPLC gradient Ion pairing reagents	
Gas Chromatography (Ph. Eur. 2.2.28., USP <621>) / p. 26 Apparatus Solvents and reagents for GC, ECD and FID Solvents for Headspace GC-MS Derivatisation reagents for GC	

Package pictograms



### Other Chapters of Reagents for Pharma Industry

### Chapter 1

Physical and physicochemical methods (Ph. Eur. 2.2.) – Degree of coloration of liquids. Clarity and degree of opalescence of liquids. Potentiometric determination of pH. Approximate pH of solutions. Conductivity

Pharmaceutical technical procedures (Ph. Eur. 2.9.) - Dissolution test

### Chapter 2

Physical and physicochemical methods (Ph. Eur. 2.2.) - Spectroscopy

### Chapter 3

Biological tests (Ph. Eur. 2.6.) - Sterility. Mycoplasmas. Microbiological examination of non-sterile products. Nucleic acid amplification Biological Assays (Ph. Eur. 2.7.) - Microbiological assay of antibiotics

### Chapter 5

Physical and physicochemical methods (Ph. Eur. 2.2.) - Biochemistry

### Chapter 6

Identification (Ph. Eur. 2.3.) Limit tests (Ph. Eur. 2.4.) Assays (Ph. Eur. 2.5.)

### Chapter 7

Waste water analysis

### Chapter 8

**Synthesis** 



## **About Us**

## The Origin

ITW Illinois Tool Works Inc. (NYSE: ITW) is a global industry company that delivers specialized expertise, innovative thinking and value-added products to meet critical customer needs in a variety of industries.

ITW, with approximately 14 billion dollars in global revenues, operates 7 major segments with businesses in 58 countries that employ approximately 50,000 employees. The company has a broad portfolio of more than 17,000 global patents and patent applications.

## The ITW Reagents Division

In 2010, the ITW Reagents division was born integrated by the companies Panreac Química SLU (Spain) and Nova Chimica Srl (Italy), and later on by AppliChem GmbH (Germany). The division offers the highest quality and innovative products for analysis, research and production applications.

ITW Reagents markets its products worldwide through an extensive distribution network to more than 80 countries under the PanReac AppliChem brand. It has two production plants in Darmstadt (Germany) and Barcelona (Spain).

: 1912 ITW : 1941 Panreac Química : 1980 Nova Chimica : 1992 AppliChem



## We are Everywhere

We can say that almost all products subject to human manipulation have undergone chemical analysis that guarantees their physical and chemical properties. Food, agrifood, medicines, cosmetics... and so many other products are subjected to chemical analysis. Our reagents can be found in any quality control and research laboratory.







### Our range of Laboratory Chemicals include:

Analytical reagents
Reagents for volumetric analysis
Reagents and solvents for general applications
Reagents and solvents for HPLC
Reagents and solvents for GC
Reagents for metallic traces analysis
Analytical standards
Reagents and solvents for specific applications
Products for clinical diagnosis
Products for microbiology

### Our range of Laboratory Biochemicals cover:

Cell Biology / Cell Culture Protein Biochemistry and Electrophoresis Nucleic Acid Biochemistry General Biochemicals and Biological Buffers Special Biochemicals

## Service & Benefits

Exceptional know-how and a wide range of chemicals and biochemicals for a great diversity of applications.

European production committed to corporate social responsibility (CSR).

Efficient global distribution network to export our products worldwide to more than 80 countries.

Qualified management team fully committed to our business project.

## Excellence

Our products are strictly controlled in our laboratories and meet the highest quality requirements. A multi-site Integrated Management System for Quality, Environment and Safety is implemented in all activities and processes.

ISO 9001:2015

ISO 14001:2015

OHSAS 18001:2007









## Introduction

The **Pharmaceutical Industry** discovers, develops, produces, and markets drugs or **pharmaceutical drugs** for use as medications.

Pharmaceutical companies may deal in **generic** or **brand medications** and medical devices.

They are subject to a variety of **laws** and **regulations** that govern the patenting, testing, safety, efficacy and marketing of drugs.

The pharmaceutical industry is largely driven by **scientific discovery** and **development**, in conjunction with **toxicological** and **clinical experience**.



Major differences exist between **large organizations** which engage in a broad range of drug discovery and development, manufacturing and quality control, marketing and sales and **smaller organizations** which focus on a specific aspect.



Most multinational pharmaceutical companies are involved in all these activities; however, they may specialize in one aspect based upon local market factors. Academic, public and private organizations perform scientific research to discover and develop new drugs. The biotechnology industry is becoming a major contributor to innovative pharmaceutical research. Often, collaborative agreements between research organizations and large pharmaceutical companies are formed to explore the potential of new drug substances.

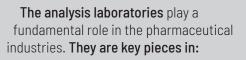
Active drug substances (APIs, Active Principle Ingredient) and inert materials (Excipients) are combined during pharmaceutical manufacturing to produce dosage forms of medicinal products (e.g. tablets, capsules, liquids, powders, creams and ointments). Drugs may be categorized by their manufacturing process and therapeutic benefits.





The different pharmaceutical manufacturing processes each have their own **environmental issues** and the wastes must be treated and controlled. **For example:** 

- During fermentation process, the spent fermentation broth contains sugars, starches, proteins, nitrogen, phosphates and other nutrients with high biochemical oxygen demand (BOD), chemical oxygen demand (COD) and total suspended solids (TSS) with pH values ranging from 4 to 8.
- Also, wastes from chemical synthesis are complex due to the variety of hazardous materials, reactions and unit operations. These waste waters are high in BOD, COD and TSS, with varying acidity or alkalinity and pH values ranging from 1 to 11.





- Discovery and improvement of a drug.
- Development and optimization of manufacturing processes.
- Quality control of raw materials, intermediates and finished products.
- Quality control of wastes.

Depending on the type of analysis in which they are involved, **different types of laboratories** can be distinguished within the same pharmaceutical company. Besides, the **type of analysis** and the techniques used may be different (as shown on the next page).

In any case, the methods of analysis must be strictly validated and follow the requirements set by the **Pharmacopoeias** (Ph. Eur., USP, etc.) both in the analysis protocols and in the quality of the reagents to be used.

Our **portfolio** includes a wide range of products such as solvents, acids, bases and salts indicated for general analytical applications that **fulfil the requirements indicated in the Pharmacopoeias** (Ph. Eur. or USP) for the reagents to be used for analytical purposes.



## **Types of Laboratories versus Methods of Analysis**

Facility		R&D Centre		Centre Manufacturing Plant Quality Control				Wastewater Plant
Laboratory		New molecules / Improvements of	Analytical	Raw Material (excipients	In-process (intermediate	Final	Water quality	
Methods of analysis	Chapter	existing products	development	& APIs)	product)	product	control	
Amino acid analysis	5			•	•	•		
Ammonium	6/7						•	
Approximate pH of solutions	1		•	•	•	•	•	
Assay: Protein (Kjeldahl)	6		•	•				
Assay: Titration	6		•	•				
Assay: Water (KF)	6		•	•	•	•		
Atomic Absorption spectroscopy	2		•	•				
Biological assays	3		•	•				
Biological tests	3			•		•		
Clarity and opalescence of liquids	1		•	•		•		
Chlorinated compounds	7						•	
Conductivity	1		•	•				
Degree of Coloration of Liquids	1		•	•				
Detergents (Surfactants)	7						•	
Dissolution Test	1					•		
Electrophoresis	5	•	•	•	•	•		
Gas Chromatography	4	•	•	•		•		
ICP	2		•	•				
Identification	6		•	•		•		
IR	2	•	•	•		•		
Limit tests	6		•	•				
Liquid Chromatography	4	•	•	•		•		
Molecular mass distribution in dextrans	5		:	•	•			
Organic compounds (COD, DBO5, TOC)	7		:				•	
Peptide identification by NMR spectrometry	5	•	•	•	•	•		
Peptide mapping	5	•		•	•	•		
Phosphates	6/7						•	
Potentiometric determination of pH	1		•	•	•	•	•	
Residual catalyzers (Metals, Cyanides)	7						•	
Suspended matter	7						•	
Thin Layer Chromatography	4	•	•	•				
UV	2	•	•	•				
Synthesis*	8	•						

 $<sup>\</sup>ensuremath{^*}\text{not}$  a method of analysis but reagents and solvents involved in synthesis procedures.

In the following sections we will describe the most common methods of analysis indicated in the pharmacopoeias and offer the most appropriate reagents for each method.







## Chromatography

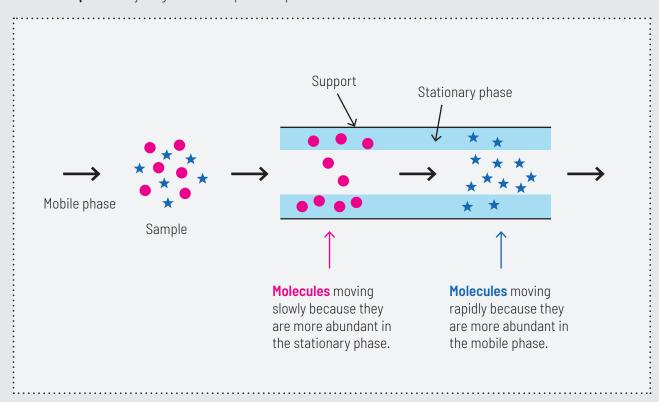
## Technique and Parameters

**Chromatography** is a technique in analytical chemistry used to separate, identify, and quantify each component in a mixture.

It is a physical method of separation, in which the components to be separated are distributed between two phases, one of which is stationary while the other moves in a definite direction.

The **stationary phase** may be a solid or a liquid supported on a solid or a gel. The stationary phase may be packed in a column, spread as a layer, or distributed as a film, etc.

The **mobile phase** may be gaseous or liquid or supercritical fluid.

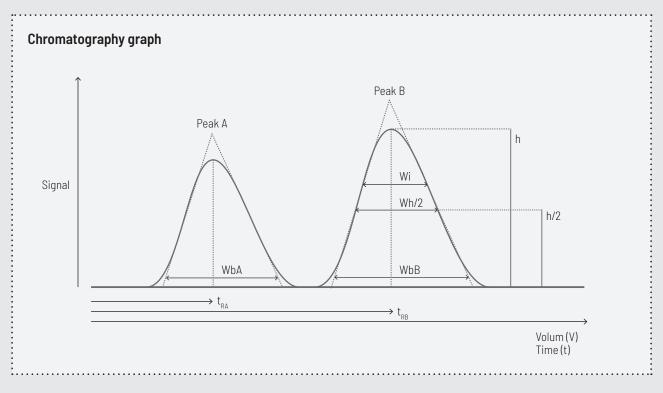


The separation may be based on adsorption, mass distribution (partition), ion-exchange, etc. or may be based on differences in the physico-chemical properties of the molecules such as size, mass, volume, etc.

Chromatography may be either preparative or analytical. The purpose of preparative chromatography is to separate the components of a mixture for later use, and is thus a form of purification. Analytical chromatography is usually performed with smaller amounts of material and is used to establish the presence or measure the relative proportions of analytes in a mixture. The two are not mutually exclusive.



The analytes, once separated can be identified in a detector which response is represented in a graphical, called **Chromatogram**. Idealized chromatograms are represented as a sequence of Gaussian peaks on a baseline.



Some of the **parameters** evaluated in Chromatography:

### **Peak**

The portion of a chromatogram recording the detector response when a single component (or two or more unresolved components) is eluted from the column.

The peak may be defined by the peak area, or the peak height (h) and the peak width at half-height (Wh/2) or the peak height (h) and the peak width between the points of inflection (Wi).

### Retention time (t<sub>D</sub>)

Time required for elution of a component.

### Retention volume (V<sub>D</sub>)

Volume of the mobile phase required for elution of a component. It may be calculated from the retention time and the flow rate (F) in milliliters per minute using the following equation:

$$V_R = t_R \times F$$

### Resolution (R<sub>s</sub>)

In general, resolution is the ability to separate two signals. In terms of chromatography, this is the ability to separate two peaks.

Resolution is calculated using the separation of two peaks in terms of their average peak width at the base ( $t_{RA} < t_{RB}$ ). It may be calculated using the following equation:

$$R_S = 1.18 (t_{RB} - t_{RA})/w_{A,h/2} + w_{B,h/2}$$

The most important thing in Chromatography is to obtain the **optimum resolution** in the shortest possible time. In this chapter we will talk about three types of separation techniques: TLC, HPLC and GC and the recommended reagents and qualities that PanReac AppliChem can offer for each type of technique.





## Thin-Layer Chromatography

Thin-Layer Chromatography (TLC) is a separation technique in which a stationary phase consisting of a suitable material is spread in a thin, uniform layer on a support (plate) of glass, metal or plastic.

It is applicable to substances or their derivatives which are non volatiles at room temperature.



The separation is based on adsorption, partition, ion-exchange or on a combination of these mechanisms and is carried out by migration of solutes (solutions of analytes) in a solvent or a suitable mixture of solvents (mobile phase or eluent) through the thin-layer (stationary phase).

## **Apparatus**

The **apparatus** consists of:

- A plate
- A chromatographic tank
- A fluorescence detector device
- Visualization device and reagents

### **Plate**

TLC plates are prepared by mixing the adsorbent, such as silica gel, with a small amount of inert binder such as calcium sulfate (gypsum) and water. This mixture is spread as a thick slurry over a non-reactive carrier sheet, usually glass, thick aluminium foil, or plastic. The resultant plate is dried and activated by heating in an oven for 20 minutes at  $120\,^{\circ}$ C. The thickness of the adsorbent layer is typically around  $0.1-0.25\,$ mm for analytical purposes and around  $0.5-2.0\,$ mm for preparative TLC.

#### Chromatographic tank

It is a vessel with a flat bottom or a twin trough chamber, of inert, transparent material, of a size suitable for the plates used and provided with a tightly fitting lid. For horizontal development the tank is provided with a trough for the mobile phase and it additionally contains a device for directing the mobile phase to the stationary phase.

**Fluorescence detector device** is one of the visual detection of the results, can measure direct fluorescence or inhibition of fluorescence.

### Visualization device and reagents

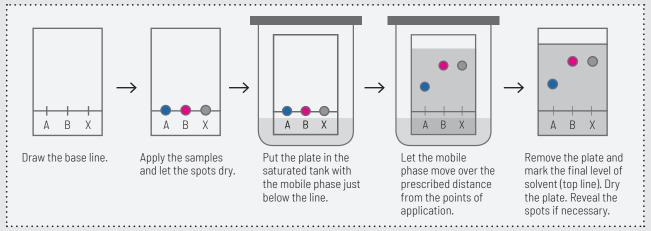
Suitable devices are used for derivatization to transfer to the plate reagents by spraying, immersion or exposure to vapor and, where applicable, to facilitate heating for visualization of separated components.



### Method

It is necessary to apply the samples (in spots with a maximum diameter of 5 mm) with at least 10 mm between each sample on a parallel line to the lower edge of the plate.

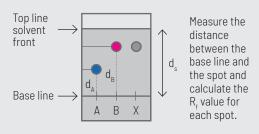
Once the sample has been applied to the plate and the solvent from the samples has evaporated, it is introduced into the tank saturated with the solvent or solvent mixture (known as the mobile phase). Because there are different analytes on the TLC plate, the analytes ascend at different rates, thus achieving separation. The mobile phase has different properties from the stationary phase, normally the difference is the polarity. The mobile phase may be a mixture, allowing chemists to fine-tune the bulk properties of the mobile phase. Remove the plate when the mobile phase has moved over the prescribed distance, measured between the points of application and the solvent front. Dry the plate.



After the experiment, the spots are visualized. Often this can be done by simply projecting ultraviolet light onto the sheet; the sheets are treated with a phosphor, and dark spots appear on the sheet where compounds absorb the light that strikes a certain area. Specific reagents can also be used to visualize spots.

### Calculating the R, value

To quantify the results, the distance travelled by the substance is divided by the distance traveled by the solvent from the point of application. (The mobile phase must not be allowed to reach the end of the stationary phase). This ratio is called the **retardation factor** ( $R_f$ ). In general, a substance whose structure resembles the stationary phase will have low  $R_f$  while one that has a structure similar to the mobile phase will have high retardation factor. Retardation factors are characteristic, but will change depending on the exact condition of the mobile and stationary phase. For this reason, a sample of a known compound is usually applied to the sheet before running the experiment.



The retardation factor  $(R_f)$  can be used to identify the components of a mixture (solutes).

$$R_f = \frac{\text{distance travelled by solute}}{\text{distance travelled by solvent front}} \qquad R_f = \frac{d_\chi}{d_S}$$

$$R_f(A) = \frac{d_A}{d_S}$$
  $R_f(B) = \frac{d_B}{d_S}$  The highest  $R_f$  value is the substance with the least interaction with plate.

Thin-layer chromatography can be used to monitor the progress of a reaction, identify compounds present in a given mixture, and determine the purity of a substance. Specific examples of these applications include: analysis of ceramides and fatty acids, detection of pesticides or insecticides in food and water, analysis of the dye composition of fibers in forensics, assaying the radiochemical purity of radiopharmaceuticals, or identification of medicinal plants and their components.



## Solvents for mobile phase in TLC

Product name	Code	Package
Acetic Acid 96% for analysis	122703.1611	₹ 1000 ml
Acetic Acid 90 % for alialysis	122703.1612	<b>弄</b> 2.5 L
	131007.1611	<b>주</b> 1000 ml
	131007.1211	屑1000 ml
	131007.1612	<b>₼</b> 2.5 L
	131007.1212	屑2.5 L
Acetone (Reag. Ph. Eur.) for analysis, ACS, ISO	131007.1214	<b>p</b> 5L
	131007.0515	Ⅲ 10 L
	131007.0716	<b>∱</b> 25 L
	131007.0516	<u> </u>
	131007.0537	Ⅲ 30 L
Asstantaile (Describe) from Manageria A00	131881.1611	<b>₼</b> 1000 ml
Acetonitrile (Reag. Ph. Eur.) for analysis, ACS	131881.1612	<b>弄</b> 2.5 L
	131192.1611	<b></b> 1000 ml
Benzene (Reag. Ph. Eur.) for analysis, ACS, ISO	131192.1612	<b>弄</b> 2.5 L
	131192.0616	<b>≣</b> 25 L
	131082.1611	₫ 1000 ml
1-Butanol (Reag. Ph. Eur.) for analysis, ACS, ISO	131082.1612	<b>君</b> 2.5 L
	131082.1214	<b>₱</b> 5L
D	131202.1611	₫ 1000 ml
n-Butyl Acetate (Reag. USP, Ph. Eur.) for analysis, ACS	131202.0619	<b>≣</b> 200 L
Obligations and West with a thread (Deep Dr. Franchista Accounts)	131252.1611	<b></b> 1000 ml
Chloroform stabilized with ethanol (Reag. Ph. Eur.) for analysis, ACS, ISO	131252.1612	<b>弄</b> 2.5 L
	131250.1611	<b>주</b> 1000 ml
0 11	131250.1612	<b>弄</b> 2.5 L
Cyclohexane (Reag. Ph. Eur.) for analysis, ACS, ISO	131250.0314	₫5L
	131250.0316	圖 25 L
	131254.1611	<b>큐</b> 1000 ml
	131254.1612	<b>君</b> 2.5 L
	131254.1714	₫5L
Dichloromethane stabilized with ~ 20 ppm for amylene for analysis, ACS, ISO	131254.0515	Ⅲ10 L
	131254.0537	Ⅲ 30 L
	131254.0619	<b>200</b> L
	131785.1611	₹ 1000 ml
	131785.1612	₹ 2.5 L
N,N-Dimethylformamide (Reag. Ph. Eur.) for analysis, ACS, ISO	131785.1214	<b>1p</b> 5 L
	131785.0716	<b>1•</b> 25 L
	131954.1611	靑 1000 ml
	131954.1612	₹ 2.5 L
Dimethyl Sulfoxide (Reag. Ph. Eur.) for analysis, ACS	131954.1214	<b>₱</b> 5L
	131954.0715	<b>₱</b> 10 L



<<

Product name	Code	Package
1.6 Diayan atabilized with 25 ppm of DUT (Dags Db. Eur.) for analysis ACC ISO	131296.1611	₹ 1000 ml
1,4-Dioxan stabilized with ~ 25 ppm of BHT (Reag. Ph. Eur.) for analysis, ACS, ISO	131296.0616	<b>≣</b> 25 L
	131086.1611	₹ 1000 ml
	131086.1211	<b>辰</b> 1000 ml
	131086.1612	₹ 2.5 L
Ethoral shockets for analysis ACO 100	131086.1212	屑 2.5 L
Ethanol absolute for analysis, ACS, ISO	131086.1214	<b>₱</b> 5L
	131086.1315	₹ 10 L
	131086.0716	<b>t</b> e 25 L
	131086.0516	<u> </u>
	131318.1611	₹ 1000 ml
	131318.1211	屑 1000 ml
	131318.1612	<b>君</b> 2.5 L
Ethyl Acetate (Reag. Ph. Eur.) for analysis, ACS, ISO	131318.1212	屑 2.5 L
	131318.1214	<b>fP</b> 5 L
	131318.0515	宜10 L
	131318.0537	Ⅲ 30 L
Ethylene Glycol mono-Methyl Ether for analysis, ACS	131897.1611	<b>주</b> 1000 ml
	122062.1611	₹ 1000 ml
	122062.1612	₹ 2.5 L
n-Heptane for analysis	122062.0314	高5L
	122062.0619	<b>200</b> L
	132063.1611	<u>국</u> 1000 ml
n-Hexane (Reag. USP, Ph. Eur.) for analysis, ACS	132063.1612	<b>君</b> 2.5 L
	131089.1611	<b>주</b> 1000 ml
Isobutanol (Reag. Ph. Eur.) for analysis, ACS	131089.0716	<b>₱</b> 25 L
	132064.1611	
Isooctane (Reag. Ph. Eur.) for analysis, ACS	132064.1612	<b>君</b> 2.5 L
·	132064.0314	<u> </u>
	131091.1611	₹ 1000 ml
	131091.1211	屑 1000 ml
	131091.1612	<b>君</b> 2.5 L
Methanol (Reag. Ph. Eur.) for analysis, ACS, ISO	131091.1212	屑 2.5 L
	131091.1214	<b>₱</b> 5L
	131091.0716	<b>₱</b> 25 L
	131091.0537	Ⅲ 30 L
	131430.1611	<u>국</u> 1000 ml
4-Methyl-2-Pentanone (Reag. Ph. Eur.) for analysis, ACS	131430.0716	<b>₱</b> 25 L
	131885.1611	靑 1000 ml
	131885.1211	屑 1000 ml
1-Propanol (Reag. USP, Ph. Eur.) for analysis, ACS	131885.1612	<b>売</b> 2.5 L
	131885.0716	<b>₱</b> 25 L





<<

Product name	Code	Package
	131090.1611	₹ 1000 ml
	131090.1211	<b>~</b> 1000 ml
	131090.1612	₹ 2.5 L
2-Propanol (Reag. Ph. Eur.) for analysis, ACS, ISO	131090.1212	屑 2.5 L
	131090.1214	<b>₱</b> 5L
	131090.0515	<u> </u>
	131090.0716	<b>₱</b> 25 L
	131457.1611	₹ 1000 ml
Pyridine (Reag. Ph. Eur.) for analysis, ACS	131457.1612	<b>₹</b> 2.5 L
	131457.0716	<b>₱</b> 25 L
	133537.1611	₹ 1000 ml
Take bedeaters at the Windowski Too and a CRUT for an about ACC	133537.1612	<b>₼</b> 2.5 L
Tetrahydrofuran stabilized with ~ 300 ppm of BHT for analysis, ACS	133537.0314	<u></u>
	133537.0537	Ⅲ 30 L
	131745.1611	₹ 1000 ml
Talana (Dana Dia Fam) (an analasia 400 100	131745.1612	<b>₼</b> 2.5 L
Toluene (Reag. Ph. Eur.) for analysis, ACS, ISO	131745.0314	<u></u> \$5L
	131745.0616	<b>≣</b> 25 L
	131074.1211	<b>믉</b> 1000 ml
	131074.1212	₩ 2.5 L
	131074.1214	<b>₱</b> 5L
Water for analysis, ACS	131074.1315	₽ 10 L
	131074.0716	<b>₱</b> 25 L
	131074.0718	<b>₱</b> 60 L
	131074.0719	<b>₱</b> 200 L
	131769.1611	<b>₹</b> 1000 ml
	131769.2711	문 1000 ml
Valence rejutava of jeograph (People Ph. Fam.) for englacin 400, 100	131769.1612	<b>₹</b> 2.5 L
Xylene, mixture of isomers (Reag. Ph. Eur.) for analysis, ACS, ISO	131769.0314	<u></u>
	131769.0616	<b>≣</b> 25 L
	131769.0619	<b>200</b> L

HPLC and Spectroscopy grade solvents (product codes beginning with 36) are recommended if column adsorption after TLC is necessary.





## Visualization reagents

Product name	Code	Package
Dyamaayaaal Cyaan fay analysia ACC	131759.1604	乔5g
Bromocresol Green for analysis, ACS	131759.1606	<b>주</b> 25 g
2',7'-Dichlorofluorescein (Reag. Ph. Eur.) for analysis, ACS	133606.1604	<b>주</b> 5g
Ninhydrin for analysis, ACS	132362.1605	<b>兲</b> 10 g
	132362.1608	<b>兲</b> 100 g
	132362.1611	<b>⊼</b> 1000 g
	131031.1606	<b>주</b> 25 g
Phosphomolybdic Acid x-hydrate for analysis, ACS	131031.1608	<b>兲</b> 100 g







## Liquid Chromatography



In **HPLC** (High Performance Liquid Chromatography; formerly called High-Pressure Liquid Chromatography) the mobile phase containing the sample is pressurized through the column.

**UHPLC** (Ultra High Performance Liquid Chromatography) is a special version of HPLC that allows a very fast analysis and a better separation than in HPLC. Column particle sizes are less than 2 μm (in HPLC the particle sizes are generally 5 μm) and needs higher pump pressures, up to 100 MPa, compared with 40 MPa (400 atm) in HPLC.

There are many **stationary phases** used in LC that involve different **mobile phases** and also different **mechanisms of separation** that lead to classifying the LC in different types, the most common being:

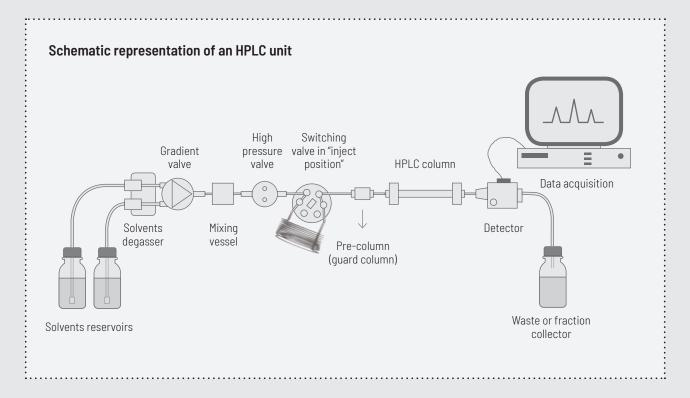
- Normal Phase Chromatography (NP): this method separates analytes based on their affinity for a polar stationary surface such as silica or alumina, hence it is based on analyte ability to engage in polar interactions (such as hydrogen-bonding or dipole-dipole type of interactions) with the sorbent surface. It uses a non-polar, non-aqueous mobile phase (e.g. chloroform), and works effectively for separating analytes readily soluble in non-polar solvents.
- Reversed Phase Chromatography (RP): this method has a non-polar stationary phase and an aqueous, moderately polar mobile phase (common mobile phases include any miscible combination of water with various organic solvents, the most commonly used being acetonitrile and methanol). One common stationary phase is a silica which has been surface-modified with RMe<sub>2</sub>SiCl, where R is a straight chain alkyl group such as  $C_{18}H_{37}$  or  $C_{8}H_{17}$ . It operates on the principle of hydrophobic interactions.
- Size Exclusion Chromatography (SEC): also known as gel permeation chromatography or gel filtration chromatography, it separates particles on the basis of molecular size. SEC is used primarily for the analysis of large molecules such as proteins or polymers. SEC works by trapping these smaller molecules in the pores of a particle.
- **Ion Exchange Chromatography (IEC, IC, IEX):** retention is based on the attraction between solute ions and charged sites bound to the stationary phase. Solute ions of the same charge as the charged sites on the column are excluded from binding, while solute ions of the opposite charge of the charged sites of the column are retained on the column.



### **Apparatus**

The **apparatus** typically consists of:

- A **pumping** system to deliver the mobile phase at a controlled flow rate.
  - The **mobile phase** is supplied from one or several reservoirs and flows through the column, usually at a constant rate, and then through the detector.
  - Solvents for the preparation of the mobile phase are normally free of stabilisers and, if an ultraviolet detector is employed, are transparent at the wavelength of detection. Solvents and other components employed are to be of appropriate quality.
  - The composition of the mobile phase may be kept constant ("**isocratic** elution mode") or varied ("**gradient** elution mode") during the chromatographic analysis.
- An **injector** to introduce the sample solution into the flowing mobile phase at or near the head of the column.
- A **chromatographic column** where the separation of the different species is performed. Most HPLC instruments also have a column oven that allows for adjusting the temperature at which the separation is performed.
- A **detector** that generates a signal proportional to the amount of sample component emerging from the column, hence allowing for quantitative analysis of the sample components. Various detectors are commonly used, such as ultraviolet/visible (UV/Vis) spectrophotometers, photodiode array (PDA) or mass spectrometers (MS).
- A **data acquisition system** or an integrator or a chart recorder that controls the HPLC instrument and provides data analysis.







We offer a range of **solvents for HPLC and spectroscopy** specifically designed to be used in modern methods of instrumental analysis, as multipurpose solvents.

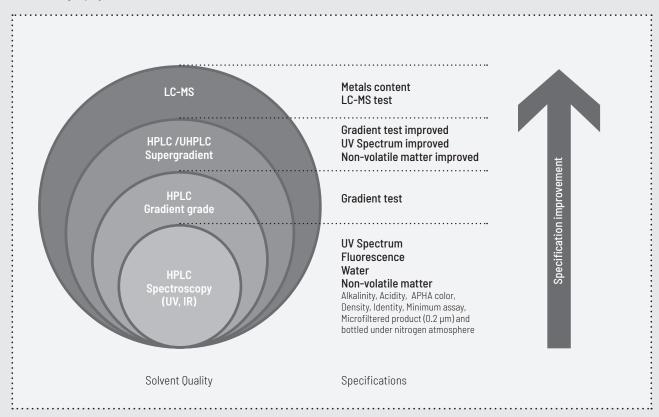
These products are **strictly controlled** in our analytical laboratory. Our quality control includes the following parameters that are very important in HPLC:

- the **IR spectrum** to confirm suitability for IR spectroscopy
- the **ultraviolet spectrum** to confirm the level of quality (high transmittance) required in HPLC and UV spectroscopy applications
- a high assay level (most solvents are 99.9%)
- a very low level of evaporation residue and water content

In addition, all these solvents are:

- microfiltered (0.2 microns) to guarantee the minimum level of particles
- **bottled under nitrogen** atmosphere, in order to maintain an optimum quality during storage and for a better conservation

Solvents of different quality are available depending on the final application and the type of equipment of chromatography and detector used:



We also offer other components that can be added to mobile phase as:

- **pH phase modifiers** used to influence the charge state of ionizable species in solution. The extent of analyte ionization can be used to affect retention and selectivity
- Counter-ion for ion-pair chromatography to control retention and reproducibility



## Solvents for HPLC and Spectroscopy (UV, IR)

Product name	Code	Package
	361007.1611	<b>주</b> 1000 ml
	361007.1612	₹ 2.5 L
Acetone for UV, IR, HPLC, GPC, ACS	361007.16153	<b></b>
	361007.0515	<u> </u>
	361007.0537	Ⅲ 30 L
	361881.1611	₹ 1000 ml
	361881.1612	<b>₼</b> 2.5 L
Acetonitrile for UV, IR, HPLC, ACS	361881.16153	<b>₼</b> 4L
	361881.0314	<u></u>
	361881.0516	<u> </u>
Acetonitrile with 0.1% (v/v) of trifluoroacetic acid for HPLC	367170.0537	Ⅲ 30 L
Benzene for UV, IR, HPLC, GPC, ACS	361192.1611	<b>₼</b> 1000 ml
1-Butanol for UV, IR, HPLC	361082.1611	₹ 1000 ml
tort Dutul Mathyl Ethan for IIV ID IIDI C	363312.1611	₹ 1000 ml
tert-Butyl Methyl Ether for UV, IR, HPLC	363312.1612	<b>兲</b> 2.5 L
Carbon Disulfide for UV, IR, HPLC	361244.1611	<b>₹</b> 1000 ml
Chloroform stabilized with ~ 150 ppm of amylene for HPLC, GPC	363101.1612	<b>君</b> 2.5 L
Chloroform stabilized with ethanol for UV, IR, HPLC	361252.1611	<b>₹</b> 1000 ml
Chlorotorm stabilized with ethanol for UV, IR, HPLC	361252.1612	<b>君</b> 2.5 L
	361250.1611	<b>큐</b> 1000 ml
Cyclohexane for UV, IR, HPLC, ACS	361250.1612	<b>큐</b> 2.5 L
Cyclollexalle for OV, IR, HPLO, ACS	361250.0515	፲ 10 L
	361250.0537	Ⅲ 30 L
	361254.1611	<b>큐</b> 1000 ml
Dichloromethane stabilized with ~ 20 ppm of amylene for UV, IR, HPLC, GPC, ACS	361254.1612	₹ 2.5 L
bicinoroniethane stabilized with ~ 20 ppm of anytene for ov, ik, nrtc, oro, acs	361254.16153	<b>₼</b> 4L
	361254.0516	፲፲ 25 L
Diethyl Ether stabilized with ethanol for UV, IR, HPLC	362551.1611	<b>큐</b> 1000 ml
Dietriyi Etiler Stabilized With ethanorior OV, IK, HFLC	362551.0537	Ⅲ 30 L
N,N-Dimethylacetamide for UV, IR, HPLC	363145.1611	<b>큐</b> 1000 ml
N,N-Dimetriylacetainide for 64, fk, firec	363145.1612	₹ 2.5 L
N,N-Dimethylformamide for UV, IR, HPLC, GPC, ACS	361785.1611	<b>큐</b> 1000 ml
NATE DIRECTLY HOLINGE HOLO VI, IN, III LO, OF O, ACC	361785.1612	₹ 2.5 L
Dimethyl Sulfoxide for UV, IR, HPLC, GPC	361954.1611	₹ 1000 ml
Difficulty Suffortide for St, III, III LO, Of S	361954.1612	₹ 2.5 L
	361086.1611	₹ 1000 ml
Ethanol absolute for UV, IR, HPLC	361086.1612	₹ 2.5 L
	361086.16153	₹4L
Ethanol 96% v/v for UV, IR, HPLC	361085.1611	₹ 1000 ml
Zananor 5575 fre for 647 fre file	361085.0537	Ⅲ 30 L



<<

Product name	Code	Package
Februal Acceptant for LIV ID LIDI C. ACC	361318.1611	₹ 1000 ml
	361318.1612	<b>兲</b> 2.5 L
Ethyl Acetate for UV, IR, HPLC, ACS	361318.16153	<b>₹</b> 4L
	361318.0515	<u> </u>
	362062.1611	₹ 1000 ml
n Hantona faully ID IIDI C	362062.1612	<b>₹</b> 2.5 L
n-Heptane for UV, IR, HPLC	362062.0314	₫5L
	362062.0537	<u> </u>
	362063.1611	₹ 1000 ml
n-Heptane for UV, IR, HPLC	362063.1612	<b>八</b> 2.5 L
	362063.16153	<b>₹</b> 4L
	363242.1611	₹ 1000 ml
THE LINE OF COMMENT OF THE STATE OF THE STAT	363242.1612	<b>八</b> 2.5 L
n-Hexane 95% for UV, IR, HPLC, ACS	363242.0515	፲ 10 L
	363242.0537	<u> </u>
Hexane, alkanes mixture for HPLC	361347.1612	<b>弄</b> 2.5 L
	362064.1611	<b>주</b> 1000 ml
Isooctane for UV, IR, HPLC, ACS	362064.1612	<b>₹</b> 2.5 L
	362064.16153	<b>₹</b> 4L
	361091.1611	₹ 1000 ml
Methanol for UV, IR, HPLC, ACS	361091.1612	<b>兲</b> 2.5 L
	361091.16153	<b>₹</b> 4L
n Dantona for IIV ID IIDI C	362006.1611	₹ 1000 ml
n-Pentane for UV, IR, HPLC	362006.1612	<b>₹</b> 2.5 L
1 Decreased for LIV ID LIDI C	361885.1611	₹ 1000 ml
1-Propanol for UV, IR, HPLC	361885.1612	<b>兲</b> 2.5 L
	361090.1611	₹ 1000 ml
2-Propanol for HPLC	361090.1612	<b>兲</b> 2.5 L
	361090.16153	₹4L
Propionitrile for UV, HPLC	365732.1611	<b>주</b> 1000 ml
Tetrachloroethylene for UV, IR, HPLC, GPC	361455.1611	<b>주</b> 1000 ml
Tetracilloroethylene for 64, ik, HPLC, 6FC	361455.1612	<b>兲</b> 2.5 L
Tetrahydrofuran for UV, IR, HPLC, GPC	361736.1611	<b>큐</b> 1000 ml
Tettanyuroruran for 64, ik, HFLG, 6FG	361736.1612	<b>兲</b> 2.5 L
	361745.1611	<b>큐</b> 1000 ml
Toluene for UV, IR, HPLC, GPC, ACS	361745.1612	₹ 2.5 L
	361745.16153	큐4L
1,2,4-Trichlorobenzene for UV, IR, HPLC, GPC	363541.1612	₹ 2.5 L
Water for IIV UPLC ACS	361074.1611	<b>₹</b> 1000 ml
Water for UV, HPLC, ACS	361074.1612	₹ 2.5 L
Water with 0.1% (v/v) of trifluoroacetic acid for HPLC	367171.0537	<b>□</b> 30 L



## Reagents for IR Spectroscopy

Product name	Code	Package
Debendant Describe for ID	331489.1608	<b>兲</b> 100 g
Potassium Bromide for IR	331489.1609	<b>⊼</b> 250 g
Tetrachloroethylene for IR	331455.1612	<b>주</b> 2.5 L



## Solvents for LC-MS

Product name	Code	Package
A	701881.1611	<b>₹</b> 1000 ml
Acetonitrile for LC-MS	701881.1612	₹ 2.5 L
Mathematica I C MC	701091.1611	₹ 1000 ml
Methanol for LC-MS	701091.1612	<b>₼</b> 2.5 L
Water for LC-MS	701074.1611	₹ 1000 ml
	701074.1612	₹ 2.5 L
Water with 0.1% formic acid LC-MS grade	707187.1612	<b>兲</b> 2.5 L

## pH mobile phase modifiers

Product name	Code	Package
Acetic Acid glacial for HPLC	361008.1611	<b>₹</b> 1000 ml
	361008.1612	<b>₹</b> 2.5 L
	363317.1606	<b>₹</b> 25 ml
Trifluoroacetic Acid for UV	363317.1608	<b>₹</b> 100 ml
	363317.1609	<b>₹</b> 250 ml





## Solvents for HPLC/UHPLC gradient

Product name	Code	Package
	221881.1611	<b></b> 1000 ml
	221881.1612	<b>弄</b> 2.5 L
	221881.16153	<b>弄</b> 4L
Anatomituile for IIIIDI C Companyediant ACC	221881.0314	<u></u>
Acetonitrile for UHPLC Supergradient, ACS	221881.0515	፲ 10 L
	221881.0516	<u> </u>
	221881.0537	<u> </u>
	221881.0519	፲ 200 L
	221086.1611	<b></b> 1000 ml
Ethanol absolute for HPLC gradient	221086.1612	<b>弄</b> 2.5 L
	221091.1611	<b>兲</b> 1000 ml
	221091.1612	<b>兲</b> 2.5 L
	221091.16153	<b>⊼</b> 4L
Mathematica IIIIDI 0 0 anno d'anti 400	221091.0314	<u></u>
Methanol for UHPLC Supergradient, ACS	221091.0515	<u> </u>
	221091.0516	<u> </u>
	221091.0537	Ⅲ 30 L
	221091.0519	<u> </u>
O December of Control (D) O many disease	221090.1611	<b></b> 1000 ml
2-Propanol for HPLC gradient	221090.1612	<b>弄</b> 2.5 L
W. A for HIID O O and a fort	221074.1611	<b></b> 1000 ml
Water for UHPLC Supergradient	221074.1612	<b>弄</b> 2.5 L











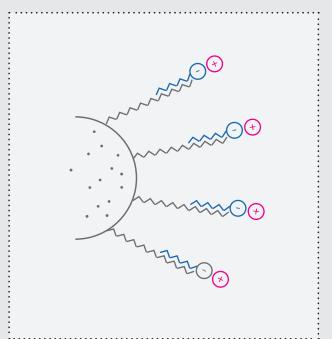
## Ion pairing reagents

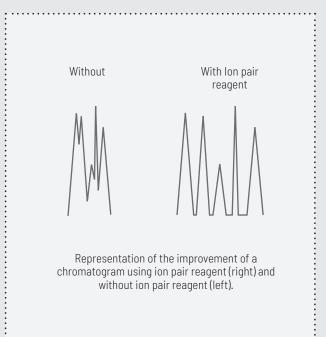
Ion Pair Chromatography is used **to separate ionic analytes on a reversed phase column in HPLC.** This chromatography is based on the **addition of ionic compounds** (ion pair reagents) to the mobile phase to promote the formation of ion pairs with ionic analytes in the sample to modulate retention of the ionic analytes.

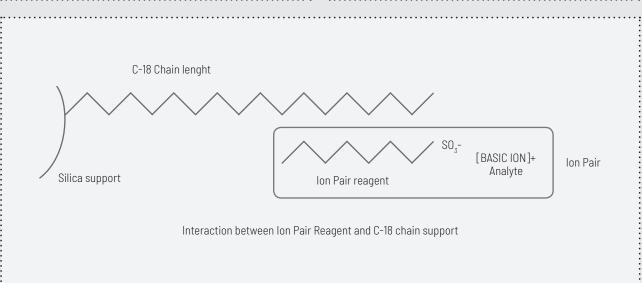
The increase in hydrophobic character of the ion pair (electrically neutral) results in a greater affinity for the reverse stationary phase and leads to an increase in sample resolution.

UV detectors are widely used. Therefore ion-pair reagents must lack UV absorption themselves to obtain highly sensitive detection of samples. The UV absorption of sodium alkanesulfonates and quaternary ammonium salts is minimal so that these reagents can be used for reliable HPLC analysis.

The purity of mobile phase additives is of utmost importance to their successful application.











In a regular reversed-phase chromatography system, the analyte is incapable of making significant interactions with the non-polar surface of the stationary phase and hence elutes out immediately without much retention with little or no resolution observed.

In reversed-phase ion-pairing chromatography the analyte is present in a mobile phase containing a suitable ion-pairing agent. The agent forms an ion-pair via ionic interactions with the analyte to make it more non-polar. As a result the analyte gets more retained on the stationary phase and elutes out more gradually.

All our Ion Pair reagents are rigorously controlled with special emphasis on the requirements of modern reversed phase HPLC:

- High purity
- UV and IR transparency



Product name	Assay (min.)	Code	Package
1-Butane Sulfonic Acid Sodium Salt for HPLC	99.0 % *	365769.1606	<b>ॣ</b> 25 g
1-Decanesulfonic Acid Sodium Salt for HPLC	99 %	367127.1606	<b>주</b> 25 g
1-Heptane Sulfonic Acid Sodium Salt for HPLC	99.0 % *	364897.1606	<b>주</b> 25 g
1-Heptane Sulfonic Acid Sodium Salt 1-hydrate for HPLC	99 %	367128.1606	<b>주</b> 25 g
1-Hexane Sulfonic Acid Sodium Salt for HPLC	99.0 % *	363428.1606	<b>弄</b> 25 g
1-Hexane Sulfonic Acid Sodium Salt 1-hydrate for HPLC	99 %	367129.1606	<b>주</b> 25 g
	99.0 % *	363995.1605	<b>弄</b> 10 g
1-Octane Sulfonic Acid Sodium Salt for HPLC		363995.1606	<b>주</b> 25 g
1-Pentane Sulfonic Acid Sodium Salt for HPLC	99.0 % *	364896.1606	<b>주</b> 25 g
SDS for HPLC	99.0 %	362363.1606	<b>弄</b> 25 g
Tetrabutylammonium di-Hydrogen Phosphate for HPLC	99 % *	367038.1606	<b>弄</b> 25 g
	99 %	363622.1606	<b>弄</b> 25 g
Tetrabutylammonium Hydrogen Sulfate for HPLC		363622.1607	<b>弄</b> 50 g
		363622.1610	<b>주</b> 500 g

<sup>\*</sup> as dried substance



## Gas Chromatography



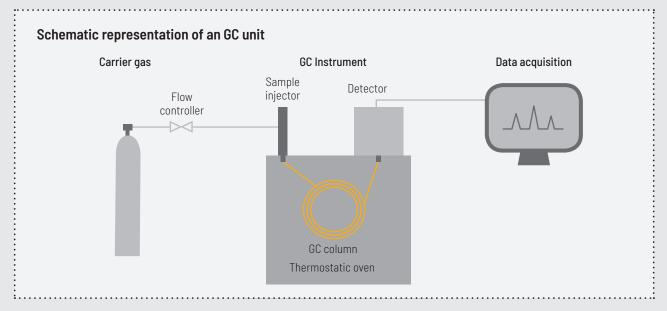
## **Apparatus**

The apparatus consists of:

- Injector
- Chromatographic **column** contained in an oven
- Detector
- Data acquisition system (or an integrator or a chart recorder)

The carrier gas flows through the columns at a controlled rate or pressure and then through the detector.

The chromatography is carried out either at a constant temperature or according to a given temperature programme.





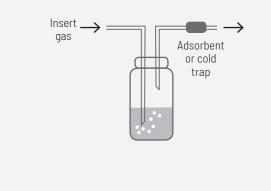


### Injectors

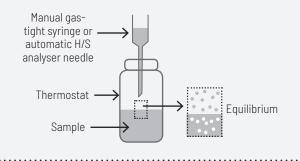
Direct injections of solutions are the usual mode of injection, unless otherwise prescribed in the monograph. Injection may be carried out either directly at the head of the column using a syringe or an injection valve, or into a vaporization chamber which may be equipped with a stream splitter.

Injections of vapor phase may be effected by static or dynamic head-space injection systems:

**Dynamic head-space** (purge and trap) injection systems include a sparging device by which volatile substances in solution are swept into an adsorbent column maintained at a low temperature. Retained substances are then desorbed into the mobile phase by rapid heating of the adsorbent column.



Static head-space injection systems include a thermostatically controlled sample heating chamber in which closed vials containing solid or liquid samples are placed for a fixed period of time to allow the volatile components of the sample to reach equilibrium between the non-gaseous phase and the vapor phase. After equilibrium has been established, a predetermined amount of the head-space of the vial is flushed into the gas chromatograph.



### Stationary phases

Stationary phases are contained in columns which may be:

- A capillary column of fused-silica whose wall is coated with the stationary phase.
- A column packed with inert particles impregnated with the stationary phase.
- A column packed with solid stationary phase.

Capillary columns are  $0.1 \, \text{mm}$  to  $0.53 \, \text{mm}$  in the internal diameter and  $5 \, \text{m}$  to  $60 \, \text{m}$  in length. The liquid or stationary phase, which may be chemically bonded to the inner surface, is a film  $0.1 \, \mu \text{m}$  to  $5.0 \, \mu \text{m}$  thick.

Packed columns, made of glass or metal, are usually 1 m to 3 m in length with an internal diameter of 2 mm to 4 mm. Stationary phases usually consist of porous polymers or solid supports impregnated with liquid phase.

### Mobile phases

Helium or nitrogen are usually employed as the carrier gas for packed columns, whereas commonly used carrier gases for capillary columns are nitrogen, helium and hydrogen.

### Detectors

Flame-ionization detectors (FID) are usually employed but additional detectors such as nitrogen-phosphorus (NPD), mass spectrometric (MSD), thermal conductivity (TCD) and others may be used, depending on the purpose of the analysis.



We offer a range of solvents for GC specifically designed for use in modern methods of instrumental analysis. These products are strictly controlled in our analytical laboratory by gas chromatography. We distinguish two different qualities depending on the final purpose of analysis:

### Solvents for GC, ECD and FID

This range of high purity solvents has been specifically designed for the analysis of pesticide residues in the food industry and in environmental control, for example in drinking water.

The analysis is performed on a 500-fold concentrated sample. The sample is then injected into the gas chromatograph using the ECD and the FID detectors.

- Using an ECD detector in the interval from lindane to DDT (there are no peaks greater than 5 ng/l of lindane).
- Using a FID detector in the interval from 2-octanol to tetradecanol.

These solvents are carefully packaged and the liquid only comes into contact with glass and teflon.

### Solvents for Headspace GC-MS

These solvents are specially purified to be used in the preparation of samples of actives, excipients and medicines to determine residual solvents by headspace gas chromatography.

• The concentrations typically found of residual solvents in our GC-Headspace grade solvents are less than 0.5 ppm for class 1, less than 5 ppm for class 2 and less than 25 ppm for class 3.

These solvents are carefully packaged and the liquid only comes into contact with glass and teflon.

To ensure the highest quality of these solvents it has been necessary to develop new and more demanding manufacturing and packaging protocols.

In addition, we offer some **GC derivatization reagents** for silylation.

In gas chromatography, some compounds have to be derivatized, mainly those containing polar functional groups (active hydrogens), in order to improve their volatility, thermal stability and, in some cases, detection sensitivity. For example, halogen atoms (trifluoroacetates) can be introduced to increase the detection limit when using electron capture detectors (ECDs).

All reagents are supplied in 1 ml and 10 ml vials with teflon septum.







## Solvents and reagents for GC, ECD and FID

Product name	Code	Package
	321007.1611	₹ 1000 ml
Acatoma	321007.1612	<b>₹</b> 2.5 L
Acetone	321007.16153	<b>弄</b> 4L
	321007.0516	<u> </u>
Acetonitrile	321881.1612	<b>弄</b> 2.5 L
Chloroform stabilized with ethanol	321252.1612	<b>弄</b> 2.5 L
	321250.1611	₹ 1000 ml
Cyclohexane	321250.1612	<b>₼</b> 2.5 L
	321250.16153	<b>弄</b> 4L
Mixture Cyclohexane/Ethyl Acetate 1:1 v/v	326165.0516	<b>Ⅲ</b> 25 L
	321254.1611	<b>주</b> 1000 ml
Dichloromethane stabilized with ~ 20 ppm of amylene	321254.1612	<b>弄</b> 2.5 L
	321254.16153	兲4L
Diethyl Ether stabilized with ethanol	322551.1611	<b>큐</b> 1000 ml
	321318.1611	<b>주</b> 1000 ml
	321318.1612	<b>弄</b> 2.5 L
Ethyl Acetate	321318.16153	兲4L
	321318.0515	<b>□</b> 10 L
n-Heptane	322062.1612	<b>弄</b> 2.5 L
	323242.1611	₹ 1000 ml
	323242.1612	<b>弄</b> 2.5 L
II 050/	323242.16153	兲4L
n-Hexane 95%	323242.0515	፲ 10 L
	323242.0516	<u> </u>
	323242.0537	<u> </u>
Hexane, alkanes mixture	321347.0316	<u></u>
Landana	322064.1611	₹ 1000 ml
Isooctane	322064.1612	<b>₹</b> 2.5 L
Mathanal	321091.1611	₹ 1000 ml
Methanol	321091.1612	<b>兲</b> 2.5 L
n-Pentane	322006.1612	<b>兲</b> 2.5 L
	321315.1611	₹ 1000 ml
Petroleum Ether 40-60°C	321315.1612	<b>₹</b> 2.5 L
	321315.0515	Ⅲ10 L
2-Propanol	321090.1611	₹ 1000 ml
Sodium Sulfate anhydrous, granulated	325708.1611	<b>₹</b> 1000 g
Sodium Sulfate anhydrous, powder	325709.1611	<b>₼</b> 1000 g
Taluana	321745.1611	₹ 1000 ml
Toluene	321745.1612	<b>弄</b> 2.5 L



## Solvents for Headspace GC-MS

Product name	Code	Package
N.N. Dimethylesetemide for Headeness CC	753145.1611	<b>兲</b> 1000 ml
N,N-Dimethylacetamide for Headspace GC	753145.1612	<b>兲</b> 2.5 L
N.N. Directhylfornordide for Headenses CC	751785.1611	<b>兲</b> 1000 ml
N,N-Dimethylformamide for Headspace GC	751785.1612	<b>弄</b> 2.5 L
Directive Cultivide for Headances CC	751954.1611	<b>兲</b> 1000 ml
Dimethyl Sulfoxide for Headspace GC	751954.1612	<b>兲</b> 2.5 L

## Derivatization reagents for GC

Product name	Code	Package
Die (Trimesthydeilyd) Triffyggesestemide fan CC	355588.1905	@ 10 ml
Bis-(Trimethylsilyl)-Trifluoroacetamide for GC	355588.1606	<b>주</b> 25 ml
N Makkul N /Trimakkulaikul Triffuana aaskamida fan 00	355587.1604	<b>兲</b> 5 ml
N-Methyl-N-(Trimethylsilyl)-Trifluoroacetamide for GC	355587.2522	<u>⊓</u> 10 x 10 ml
Silan-Sterol-1 for GC	355650.0922	<u> </u>







## Package pictograms

杏	Glass bottle	Ä	Aluminium bottle
P	Plastic bottle		Aluminium bottle with outer packaging
P	Plastic jerrycan	Ö	Tin-plated can
	Stainless steel drum (returnable)	Image: control of the	Co-extrusion bottle (multilayer)
R	Sol-Pack: Plastic container in a carton box (cubitainer), with tap	6	Glass ampoule
	Steel-plated drum		Crimp top vial with septum







### AppliChem GmbH

Ottoweg  $4 \cdot$  DE-64291 Darmstadt  $\cdot$  Germany  $\cdot$  Phone +49 6151 9357  $0 \cdot$  Fax +49 6151 9357 11 info.de@itwreagents.com

### **Nova Chimica Srl**

 $Via~G.~Galilei,~47 \cdot l-20092~Cinisello~Balsamo \cdot (Milano)~Italy \cdot Phone~+39~02~66045392 \cdot Fax~+39~02~66045394~\\ \textbf{info.it@itwreagents.com}$ 

### PanReac Química SLU

 $C/\ Garraf\ 2,\ Poligono\ Pla\ de\ la\ Bruguera \cdot E-08211\ Castellar\ del\ Vallès \cdot (Barcelona)\ Spain \cdot Phone\ +34\ 937\ 489\ 400 \cdot Fax\ +34\ 937\ 489\ 401\ \textbf{info.es@itwreagents.com}$ 



www.itwreagents.com